

POWER ANALYZER

0.03% Measurement Error





DEWE2-PA7 DEWE3-PA8



THE MEASURABLE DIFFERENCE.

MIXED SIGNAL POWER ANALYZER

HIGH-PERFORMANCE POWER ANALYSIS & GAPLESS RECORDING OF ANY SIGNAL













MIXED-SIGNAL RECORDER

Our Power Analyzers are also mixed-signal recorders, which means you only need ONE system for all inputs:

- > Modular and mixed signal inputs
- > Isolated high voltage δ current inputs
- > High-performance auxiliary inputs (e.g. torque, speed, vibration)
- > CAN interface with input and output
- > EtherCAT and XCP, SCPI over Ethernet
- > High number of mid-speed inputs for low dynamic signals (e.g. temperature)
- > PTP, GPS, IRIG synchronization
- > Counter

MULTI-POWER ANALYZER

A DEWETRON Power Analyzer is the solution for the analysis of several motors, converters or complete drive trains simultaneously. Up to 16 different power phases and the calculation capability of power parameters even for polyphase motors (up to 9 phases) turns the Power Analyzer into a multi-power analyzer.

EXCHANGEABLE CONFIGURATION

The input configuration is adaptable by the user at any time.

If your application is changing, you can easily adapt the input configuration to the new requirements by simply changing the sub-modules for very little money.

SIMPLE CALIBRATION

The power modules and the flexible sub-modules hold their own calibration data. For new calibration, you only have to send the module instead of the entire system.

ISO 17025 CALIBRATION

Our Power Analyzers are optionally supplied with an EN ISO/IEC17025 certification. Calibration and adjustment are done in the accredited calibration laboratory at the DEWETRON headquarters in Graz/Austria.

DEWE3-PA8

- > Up to 10 MS/s/ch @ 18-bit
- > 8 x TRION3™ modules
- > Up to 16 different power phases
- > Redundant, integrated current transducer supply
- > Signal inputs at the rear side






DEWE2-PA7

- > Up to 2 MS/s/ch @ 18-bit
- > 7 x TRION™ modules
- > Up to 12 different power phases
- > Integrated current transducer supply
- > Signal inputs at the front





POWER MODULES



TRION3-1810M-POWER-4 TRION-1820-POWER-4

Choose between two types of power modules with 8 input channels, each with 18-bit resolution.

Because of the unique modularity, 4 channels can be equipped with different user-exchangeable sub-modules for direct current or voltage measurement. So almost any kind of voltage or current sensor can be connected to a DEWETRON Power Analyzer.

The other 4 channels are fixed high-voltage inputs with ±2000 V_{PEAK}.

The modules offer a different sampling rate:

- > TRION3-1810M-POWER-4 10 MS/s/ch
- > TRION-1820-POWER-4 2 MS/s/ch

SUB-MODULES

- > User-exchangeable at any time
- > Automatically detected
- > Calibration data directly stored inside








Examples for user exchangeable sub-modules



		RANGE	SAFETY	BANDWIDTH	CONNECTOR	USER EXCHANGEABLE	SUB-MODULE
USER	EXCHANGEABLE SUB-	MODULES FOR CURRE	NT MEASUREMENT (DI	RECTLY & SENSORS)			
	20 A module	20 A (±40 A _{PEAK})		300 kHz	Safety banana (male)	Yes	
CURRENT	2 A module	2 A (±4 A _{PEAK})	CAT II 600 V,				
CUR	1 A module	1 A (±2 A _{PEAK})	unfused				A COMPANIENT OF THE PROPERTY O
	0.2 A module	0.2 A (±0.4 A _{PEAK})					
	1 V module	1 V (±2 V _{PEAK})		5 MHz	DSUB-9 socket		and the same
VOLTAGE	5 V module	5 V (±10 V _{PEAK})	Not isolated. Depending on connected clamp	5 MHz	DSUB-9 socket	Yes	o lamb
	Clamp input module	5 V (±10 V _{PEAK})	·	150 kHz	DSUB-9 socket		
USER	EXCHANGEABLE SUB-	MODULES FOR VOLTAG	SE INPUT				
	600 V module	600 V (±1500 V _{PEAK})	CAT II 600 V,	300 kHz	Safety banana	Yes	
	5 V module	5 V (±10 V _{PEAK})	isolated	300 kHz	Safety banana	Tes	O O
FIXED	HIGH-VOLTAGE INPUT	S					
	Voltage input U1, U2, U3, U4	1000 V (±2000 V _{PEAK})	CAT IV 600 V / CAT III 1000 V	5 MHz	Safety banana	No	O S

ACCURACY SPECIFICATIONS



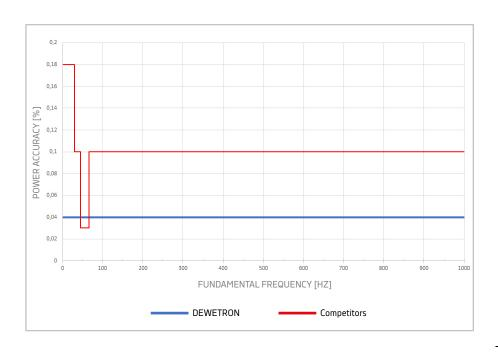
	TRION3-1810M-POWER-4 TRION-1820-POWER-4				
VOLTAGE INPUT SPECIFICATIONS 1)					
Range	1000 V (±2000 V _{PEAK})				
Accuracy DC	±0.02 % of reading, ±0.02 % of range				
Accuracy 0.5 Hz - 1 kHz	±0.03 % of reading (no range error)				
Accuracy 1 kHz - 5 kHz	±0.15 % of reading (no range error)				
Accuracy 5 kHz - 10 kHz	±0.35 % of reading (no range error)				
Accuracy 10 kHz - 50 kHz	±0.6 % of reading (no range error)				
Accuracy 50 kHz - 300 kHz	(± 0.02 % *f in kHz) of reading (no range error)				
CURRENT INPUT SPECIFICATIONS 1)					
Range	$0.2 \text{ A} (\pm 0.4 \text{ A}_{\text{peak}}) / 1 \text{ A} (\pm 2 \text{ A}_{\text{peak}}) / 2 \text{ A} (\pm 4 \text{ A}_{\text{peak}}) / 20 \text{ A} (\pm 40 \text{ A}_{\text{peak}})$				
Accuracy DC	±0.02 % of reading, ±80 µA ²⁾				
Accuracy 0.5 Hz - 10 kHz	±0.03 % of reading (no range error)				
Accuracy 10 kHz - 30 kHz	±0.1 % of reading (no range error)				
Accuracy 30 kHz - 200 kHz	(±0.015 % *f in kHz) of reading (no range error)				
Accuracy 200 kHz - 300 kHz	(± 0.01 % *f in kHz) of reading (no range error)				
POWER INPUT SPECIFICATIONS (50/60 HZ, PF=1)					
Accuracy DC	±0.03 % of reading, ±0.03 % of range				
Accuracy 0.5 Hz - 1 kHz	±0.04 % of reading (no range error)				
Accuracy 1 kHz - 5 kHz	±0.15 % of reading (no range error)				
Accuracy 5 kHz - 10 kHz	±0.35 % of reading (no range error)				
Accuracy 10 kHz - 50 kHz	(± 0.5 % + 0.05 % *f in kHz) of reading (no range error)				
FUNDAMENTAL FREQUENCY					
Range	0.2 Hz - 200 kHz (>1 MS/s: 0.5 Hz - 200 kHz)				
Accuracy	±0.01 % of reading, ±1 mHz				

 $^{^{1)}}$ For detailed specifications, please refer to TRION-1820-POWER-4 datasheet or TRION3-1810M-POWER-4 datasheet $^{2)}$ For 1 A sub-module (TRION-POWER-SUB-CUR-1A-1B)

HIGH DYNAMIC RANGE

DEWETRON's power modules provide fast acquisition rates up to 10 MS/s and 18-bit A/D conversion as well as the best linearity of the signal conditioning. In addition, the power modules offer the highest dynamic performance in the whole input range – up to 1000 V (2000 V_{PEAK}) and 20 A (40 A_{PEAK}) with the highest possible accuracy for all your dynamic applications.

The power accuracy of the DEWE2-PA7 and DEWE3-PA8 is stunning. Compared to other Power Analyzers available on the market, DEWETRON offers a constant power accuracy of 0.04 % from 1 Hz to 1000 Hz fundamental frequency. This is the key requirement for testbed applications to achieve high precision results over a wide frequency range.



OXYGEN MEASUREMENT SOFTWARE

OXYGEN Measurement Software seamlessly integrates data being transmitted through multiple, totally synchronized signals into calculations for power analysis.

- > Analysis of 1-9 phase power systems (1P2W, 2V2A, 3P3W, 3P4W, 6P6W, ...)
- > Several power systems are logically summarized into power groups
- > Gapless cycle-by-cycle calculation, no blind spots



| Note | 100 | 100 | 100 | 100 | 100 | 100 | 100 | 100 | 100 | 100 | 100 | 100 | 100 | 100 | 100 | 100 | 100 | 100 | 100 | 100 | 100 | 100 | 100 | 100 | 100 | 100 | 100 | 100 | 100 | 100 | 100 | 100 | 100 | 100 | 100 | 100 | 100 | 100 | 100 | 100 | 100 | 100 | 100 | 100 | 100 | 100 | 100 | 100 | 100 | 100 | 100 | 100 | 100 | 100 | 100 | 100 | 100 | 100 | 100 | 100 | 100 | 100 | 100 | 100 | 100 | 100 | 100 | 100 | 100 | 100 | 100 | 100 | 100 | 100 | 100 | 100 | 100 | 100 | 100 | 100 | 100 | 100 | 100 | 100 | 100 | 100 | 100 | 100 | 100 | 100 | 100 | 100 | 100 | 100 | 100 | 100 | 100 | 100 | 100 | 100 | 100 | 100 | 100 | 100 | 100 | 100 | 100 | 100 | 100 | 100 | 100 | 100 | 100 | 100 | 100 | 100 | 100 | 100 | 100 | 100 | 100 | 100 | 100 | 100 | 100 | 100 | 100 | 100 | 100 | 100 | 100 | 100 | 100 | 100 | 100 | 100 | 100 | 100 | 100 | 100 | 100 | 100 | 100 | 100 | 100 | 100 | 100 | 100 | 100 | 100 | 100 | 100 | 100 | 100 | 100 | 100 | 100 | 100 | 100 | 100 | 100 | 100 | 100 | 100 | 100 | 100 | 100 | 100 | 100 | 100 | 100 | 100 | 100 | 100 | 100 | 100 | 100 | 100 | 100 | 100 | 100 | 100 | 100 | 100 | 100 | 100 | 100 | 100 | 100 | 100 | 100 | 100 | 100 | 100 | 100 | 100 | 100 | 100 | 100 | 100 | 100 | 100 | 100 | 100 | 100 | 100 | 100 | 100 | 100 | 100 | 100 | 100 | 100 | 100 | 100 | 100 | 100 | 100 | 100 | 100 | 100 | 100 | 100 | 100 | 100 | 100 | 100 | 100 | 100 | 100 | 100 | 100 | 100 | 100 | 100 | 100 | 100 | 100 | 100 | 100 | 100 | 100 | 100 | 100 | 100 | 100 | 100 | 100 | 100 | 100 | 100 | 100 | 100 | 100 | 100 | 100 | 100 | 100 | 100 | 100 | 100 | 100 | 100 | 100 | 100 | 100 | 100 | 100 | 100 | 100 | 100 | 100 | 100 | 100 | 100 | 100 | 100 | 100 | 100 | 100 | 100 | 100 | 100 | 100 | 100 | 100 | 100 | 100 | 100 | 100 | 100 | 100 | 100 | 100 | 100 | 100 | 100 | 100 | 100 | 100 | 100 | 100 | 100 | 100 | 100 | 100 | 100 | 100 | 100 | 100 | 100 | 100 | 100 | 100 | 100 | 100 | 100 | 100 | 100 | 100 | 100 | 100 | 100 | 100 | 100 | 100 | 100 | 100 | 100 | 100 | 100 | 100 | 100 | 100 | 100 | 100 | 100 | 100 | 100 | 100

MULTIPLE FREELY DEFINABLE SCREENS

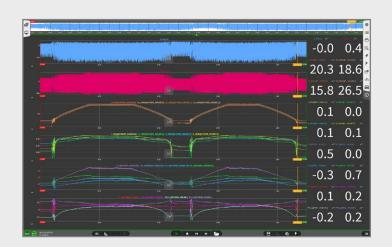
Using a DEWETRON Power Analyzer, you can freely define differnt screens and easily select between views compatible to traditional Power Analyzers or design your own preferred views by drag and drop (with the finger our a mouse/touchpad). It is easy to create multiple different views within one setup and select the one of actual interest by a single click.

Navigation through the acquired data – including the raw data stored at up to 10 MS/s – is fast and easy. All screens update synchronously, no matter if harmonics, the exact waveform of voltage and current, a special FFT or anything else is of special interest.

RAW DATA & WAVEFORM RECORDING

Waveform data, mixed signals and power analysis? A DEWETRON Power Analyzer combines them all.

Reliable gapless raw data recording of any analog or digital signal and high performance power calculation of several power groups simultaneously.

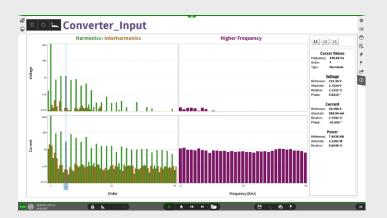


MODULARITY **&** EXPANDABILITY

Do you need more input channels? No problem, the Power Analyzers can be extended in many ways. Just add another TRION or TRION module, if there is a free slot. Data is automatically synchronized across all channels.

If you need more input channels, you can easily expand the Power Analyzer with a TRIONet for a higher channel count or add static inputs by using CPAD or EPAD modules.





COMPLIANCE TO INDUSTRY STANDARDS

Analysis of harmonics, interharmonics, and higher frequencies as well as voltage fluctuations and flicker emissions are done according to industry standard.

- > IEC 61000-4-7
- > IEC 61000-4-15
- > IEC 61400-21

DEWETRON provides CAT IV - the highest safety class on the market for Power Analyzers.

INTEGRATED TRANSDUCER SUPPLY

The Power Analyzers provide integrated (redundant) power supply for 8 current transducers. The integrated transducer power supply enables the engineer to relinquish an additional supply box and connect the transducers directly to the Power Analyzer.


Sensors requiring $\pm 15 \text{V}$ or +9 V supply voltage can be powered directly. Therefore, sensors like zero-flux transducers do not need an extra power supply.



OXYGEN-NET FOR DISTRIBUTED MEASUREMENTS

Many applications require more than one measurement device, sometimes even at different locations. OXYGEN-Net makes it possible to sum up all devices to one virtual measurement device. You only need a reliable network connection, and you can simply claim all available nodes and operate it from the main device.

- > Create one big virtual device with several remote nodes (measurement cloud)
- > No complicated settings needed, simply claim and remove nodes with one click
- > Remote and local data storage possible for redundancy
- > Works with absolute time synchronization as well as with TRION-SYNC-BUS




TESTBED INTEGRATION

Smart interface technology makes it easy to integrate a Power Analyzer into automation systems and testbed environments while it is guaranteeing reliable data transmission, easy to use remote control and remote configuration through TCP/IP based protocols in compliance with standardized protocols (e.g. ASAM) and file formats.

INTERFACES

DEWETRON provides various options for integration of the measurement device into a testbed or any other third-party environment. This enables the usage of nearly any host as data sink and control instance.



		SCPI	ХСР	ETHERCAT	DATA STREAM	ETHERNET RECEIVER	CAN/CAN-FD	
	Physical layer	Ethernet	Ethernet	TRION EtherCAT	Ethernet	Ethernet	TRION-CAN / Vector CAN-FD	
-	Typical speed	<= 100 S/s <= 10 kS/s (ELOG)	<= 10 kS/s	<= 500 S/s	10 kS/s - 2 MS/s	No	<= 100 S/s	
OUTPUT	Number of channels	> 100	< 20	<= 100	> 100	No	> 20	
0	Provides timestamp	Yes	Implicit	Yes	Yes	No	No	
	Typical speed			100 S/s - 1 kS/s	< 1 kS/s			
INPUT	Number of channels		No inpu	> 100	> 100			
	Sync to timestamp			Yes	Receive timestamp			
	Start/Stop recording	Yes	Yes	Yes	No	No	No	
CONTROL	Save/Restore setup	Yes	No	Partly	No	No	No	
CON	Modify file name	Yes	No	No	No	No	No	
	Trigger	No	No	No	No	Yes	Yes	
	Comment	Generic interface for almost every application	Interfacing CANape or INCA	Automation fieldbus compatible interface	Performance interface for RAW streaming	Receiver for UDP packets	Automotive fieldbus interface	

APPLICATION EXAMPLES







RENEWABLE ENERGY

Renewable power plants, especially solar power plants and wind power plants, are becoming more and more common all over the world and help us to ensure a power supply with green energy.

DEWETRON's modular Power Analyzers are the ideal solution for DC and AC measurements for renewable energy power plants and furthermore are able to capture environmental parameters like irradiance, wind, pressure or temperature simultaneously and synchronized. For distributed measurements over several grid connection points and renewable energy power plants, DEWETRON offers synchronized (e.g. by GPS) distributed solutions to analyze the behavior during an eclipse or passing clouds.

E-MOBILITY

HDR-inputs (high dynamic range) for precise measurements from low voltage up to 2000 V as well as current up to 2000 A enables the user to analyze the dynamic drivetrain behavior. Beginning with load jumps and moving start-up and braking, the whole spectrum of power analysis is possible, because of our 0.03 % reading error (NO range error) until 1 kHz of fundamental frequency. DEWETRON Power Analyzers are the professional solution for R&D as well as test and certification during real-time drive testing.

Synchronous acquisition of all input channels, high accuracy power calculation for several motors (DC and AC) and the possibility to capture environmental parameters are just a few benefits of the DEWETRON Power Analyzer. With the modular product concept a single DEWETRON solution is able to precisely capture electrical parameters, mechanical parameters, and environmental parameters absolutely synchronously, without any additional devices.

ELECTRICAL POWER GENERATION

In answer to the need for monitoring power parameters (such as active, reactive, apparent power, THD, ...) for maintenance and testing in power plants (generator, turbines, transformers,...), we provide modular and flexible solutions for long term monitoring and precise power analysis with the needed safety category (CAT IV 600V / CAT III 1000V).

The DEWETRON solution combines the functionality of a Power Analyzer and a data logger. The combination of electrical and mechanical values conjunct in one device allows you the synchronization of measured and calculated values.

CURRENT TRANSDUCERS

The integrated transducer power supply enables the engineer to relinquish an additional supply box and connect the transducers directly to the Power Analyzer. Sensors with ±15 V or +9 V are compatible.













	Direct input TRION-POWER		Zero-flux through hole					Clamps			Flexible			
DC	✓	✓	✓	✓	✓	✓	✓	✓	✓	√	✓	✓	-	-
AC	✓	✓	✓	✓	✓	✓	✓	✓	√	✓	✓	✓	✓	✓
Diameter [mm]	-	-	-	26	26	30	30	38.2	70	20	20	50	85	210
Range [A _{RMS}]	0.2	1	20	60	200	400	700	1000	2000	200	500	1000	4200	42000
Accuracy area [%]		< 0.05				< (0.05				< 0.5		<	2.0
Bandwidth [kHz]		300		800	1000	300	100	440	140	500	200	20	6	00
Name	TRION-F	POWER-SU	B-CUR-x		PA-	IT-x		PA-	IN-x	SE	-CUR-CLAM	IP-x	SE-CU	R-LFR-x
Supply required	iupply required No		Yes, provided by DEWE2-PA7 and DEWE3-PA8											
Sub-module recommendation		-		S	UB-CUR-02	2A	SUB-dLV-	UB-CUR-1A 1V with shuighest band	ınt adapter	bandwidt dLV (clam	5V for high th or SUB- p input for pandwidth	SUB-dLV (clamp input)	bandwidt dLV (clam	5V for high th or SUB- p input) for pandwidth
Application	Accurate measurements low current, where current path c be openend.		t path can	Accurate measurements high current, where current path can be opened. Typically efficiency tests, R&D,					Measurements high current, where current path can not be opened. Typically e-mobility			High AC current measurements where current path can not be openend. Typ. steel industry, melting oven,		





	DEWE2-PA7	DEWE3-PA8						
Slots for TRION™/ TRION3™ modules	7 TRION™	8 TRION™ / TRION3™						
Number of power phases	Up to 12	Up to 16						
Sampling rate	Up to 2 MS/s	Up to 10 MS/s						
Signal input location	Front	Rear						
High-speed channel expansion	Add TRIONet or	Add TRIONet or OXYGEN-NET						
Low-speed channel expansion 100 Hz	CPAD3 via T	CPAD3 via TRION-CAN						
Quasi-static channel expansion	EPAD2 or CPAD2	via TRION-CAN						
Data storage	1 TB Solid State Disk dec	dicated for data storage						
Optional data storage	1 TB hard disk dedicated for data storage 120 GB SSD for operating system and application software	(SSD-PCle-1T-2T) Upgrade from 1 TB to 2 TB industrial grade, PCle attached Solid State Disk						
Gap free storing rate	Typ. 90 MB/s	Typ. 1 GB/s						
Display	9" multi-touch wide-screen	11.6" multi-touch wide-screen, full HD						
POWER SUPPLY								
input voltage (max.)	90 to 264 V _{AC}							
Sensor power supply	Supply sockets for 8 current transducers (±15 V / +9 V)							
ntegrated current transducer supply	Yes	Yes, with redundant supply						
POWER BASIC FEATURES								
oltage and current RMS/AVG/PP/PHI	Cycle-by-Cycle, tota	l and fundamental						
Active/reactive/apparent power	Cycle-by-Cycle, total and fundamental							
Voltage and current unbalance	Cycle-by-Cycle, fundamental							
Energy	Total and fundamental / sum, positive and negative							
POWER ADVANCED FEATURES								
Voltage and current harmonics	Up to 1000th, 2 to 9 kHz and 8 to 150 kHz, 10/12 period, IEC61000-4-7, 3 grouping types							
Voltage fluctuations	120 V / 230 V 50 Hz / 60 Hz, IEC61000-4-15							
Flicker emission	IEC61400-21							
Mechanical power	Power, speed, torque, effici	iency (with motor option)						
DIMENSIONS								
Dimensions (W x D x H) without handle/feet	$441 \times 427 \times 177 \text{ mm}$ $(17.4 \times 16.8 \times 7 \text{ in.})$ $(4 \text{ u plus } 1 \text{ u for cooling in cabinet required})$	441 x 435 x 222 mm (17.4 x 17.1 x 8.7 in.) (5 u)						
Weight without modules	Typ. 13 kg (28.6 lb.)	Typ. 14 kg (30.9 lb.)						



DEVVEIROR

DEWETRON GmbH, Headquarters

Parkring 4, 8074 Grambach, Austria Phone: +43 316 3070 Fax: +43 316 3070 90 E-Mail: info@dewetron.com Web: www.dewetron.com

ABOUT DEWETRON

DEWETRON is an Austrian manufacturer of precision Test & Measurement systems designed to help our customers make the world more predictable, efficient and safe. Our strengths lie in customized solutions that are immediately ready for use while also being quickly adaptable to the changing needs of the test environment and sophisticated technology of the Energy, Automotive, Transportation and Aerospace industries.

More than 30 years of experience and innovation have awarded DEWETRON the trust and respect of the global market.

There are more than 25,000 DEWETRON measurement systems and over 400,000 measurement channels in use in well-known companies worldwide. Choosing DEWETRON means, having a partner by your side who accompanies you every step of the way.

DEWETRON employs over 120 people in 25 countries and is part of the TKH Group, a global corporation, that specializes in the development and supply of innovative solutions worldwide. DEWETRON quality is certified in compliance with ISO9001, ISO14001 and ISO17025.