PLAY! MATHEMATICS

EXCELLING, FAST.

STRUGGLING TO

HOW TO GO FROM



Some children are just bad at maths. Slow. Stupid. *Right?*

Wrong!

YOUR CHILD CAN EXCEL AT MATHS.

And guess what, have fun while doing it.



play! Mathematics

Using our Play Maths Resources and **30/30 Power Plan**, learners across South Africa are **ACING their maths tests and exams**.

Every. Single. Time.

So what is our **30/30 Power Plan**, you ask?

Well. It's pretty simply. *Very* simple actually.

But before you get too excited.

STOP.

Simple does not mean easy.



Like all things in life worth doing, your child will have to put in the effort and time.

But rest assured, if he

or she does, you will be


BLOWN AWAY by the results!~

Let's dive in.

Our 30/30 Power Plan is 30 minutes of Maths, every day, for 30 days.



It consists of 2 types of practice, namely; Daily Practice and Test + Exam Prep.



But don't worry, we have you covered on both fronts.





#1: Daily Practice.

As we said before, your child must kick-start his/ her success with 30 minutes of Maths, *every day*, for 30 days.

Before you begin, take note of these HOT TIPS!

#1 Have a dedicated work space

#2 Minimise distractions.

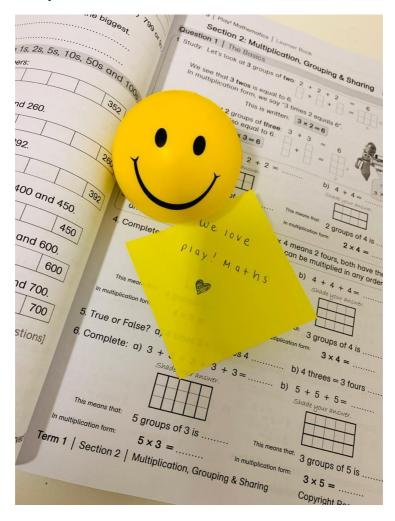
No TV. No Cell phone.

No friends or even pets.

Remember this is the 30/30 **POWER** Plan, not the 30/30 *half-arsed, kinda gonna* commit plan.



Now that that's covered, the daily practice must be broken up into 2 steps.





Step 1: Practice makes Permanent

Your child must complete 20 minutes of **dedicated** practice per day.

Start at the beginning of the Play! Mathematics Learner Book and work through it. **Don't jump around or leave things out.**





Step 2: Learn from Mistakes

This is a crucial part: maths is mastered by making and then correcting mistakes.

That is how we learn.

Therefore, allow 10 minutes for **marking + correction** of work, using the Play! Mathematics Answer Book.







Once your child has completed the **30/30 Power Plan**, he or she will have formed an AWESOME habit of working daily.



After the 30 days are over, this daily practice needs to be done during the school week, *and the weekends can be taken off.* Yay!

However, believe me, your child won't want to stop learning, even over the weekends.

"Mom, please may I have more maths to do?

Saaaaaaaaay whaaaaaat?



Finding the joy in Maths.



Let's move on...

#2: Tests + Exams Prep.

So there's a Maths test coming up. Which words spring to mind?

STRESS?

WORRY?

TEARS?






Test writing is a skill that needs to be practiced and mastered, **before** the actual test is written.

We recommend that your child does one of our practice Assessments at **least** 2 days before the actual test.

This means that there is enough time to fix any problem areas before the big day.

Here are some **HOT TIPS** when it comes to Test and Exam writing...



#1 Get enough sleep the night before. Cramming won't help! And won't be necessary once your child has implemented our **30/30** Power Plan. ©

#2 **Hydration is key!** Your child's brain needs water to function optimally.

#3 Tricky question or word sum in the test? Skip and move on. Answer all the questions you can and then come back to it. You will be less stressed and be able to think through it <u>slowly</u> and <u>logically</u>.



#4 Finished your paper and there's 10 minutes to go?

Check your work.

Each and every answer.

Remember, even though you are now an A+ student, silly mistakes happen.

(16) (18)

play/ Mathematics

Once you use our books, you'll never have to buy another Maths book again... and your child will love you for it!

Get your hands on our Bundle Deals as you as <u>fast as</u> <u>possible</u>!

play! Mathematics